## JSS PUBLIC SCHOOL, NOIDA

SESSION(2019-20)

# HOLIDAY FUN CLASS-1



Summer brings us the nice warm sun For swimming, fishing and lots of fun For finding seashells in the sand For sunbathing to get a tan To do all these things and more At the beach and at the seashore

Dear Children,

Summer Vacation is synonymous with fun and frolic, going for picnics, playing for long hours, exploring new places and much more.....But, dear children, t8here is a lot more you can do to make your vacation more interesting and meaningful. We have planned some interesting activities for you. So get ready to enjoy your summer vacation! Here is an "ACTIVITY TREASURE BOX" for you .All the best and have FUN!

When the school reopens bring back your TREASURE,

To go through it will be our PLEASURE

- Complete all the activities during the vacation.
- All the work should be handwritten.
- Original drawings / illustrations and creative use of material will be appreciated.
- Parents are requested to just guide the children to complete the task on their own.



**ENGLISH** 

Q1.Write 5 lines on A4 size sheet on one of the following topics and either draw or paste pictures on the same topic.

- a) Your favourite fruit.
- b) Your favourite toy
- c) Your best friend
- d) My mother
- e) My school

Q2. Complete pages 1 to 30 in English Cursive Stroke Book.

Q3. Read one story on moral values w for any one story and present it in the Flash Cards, Mask, Chart etc.	
Q4. Complete the given worksheets.	
<u>Mathematics</u>	
1. Revise all the concepts done till date notebook	e in book and
2. Paste your recent photograph. Prese information beautifully on A3 size she information about yourself in numbers	et. Complete the
a) Letters in my name	
b) My age	
c) My class	
d) My Weight	
e) Members in my family	
f) Number of teeth I have	

h) My father's contact number	
-------------------------------	--

- i) My mother's contact number \_\_\_\_\_\_
- 3. Make a chart depicting the concept of ascending/descending order.


Or

Make a mobile depicting the tables of 2 and 3.

4. Complete the given worksheets.

## **ENVIRONMENTAL SENSITIVITY**

➤ Make a fruit basket using paper plate or a chart paper and paste the cut outs of the fruits of summer season in it.



- ➤ Make a Kutcha house on a colored A 4 sheet, using any 2 materials out of these
- Dry leaves
- Straws
- Sticks/Twigs
- Prepare a wind chime showing the pictures of any 6 food items that are healthy.

## HINDI

१ पाँच पेज़ सुलेख करें .।

२ दो अक्षर ., तीन अक्षर, चार अक्षर, आ की मात्रा तथा इ की मात्रा के दस शब्द लिखकर चित्र बनाए।

३. कक्षा प्रतियोगिता के लिए पर्यावरण पर कविता तैयार करे। ४- हिंदी परियोजना .

अपने कमरे की किन्ही पाँच वस्तुएँ, जिनके नाम में आ , इ की मात्रा आती है उनका नाम लिखकर चित्र चिपकाएँ तथा बनाए।

\*\*\*\*उपर्युक्त कार्य एक (अलग) हिंदी कार्य पुस्तिका में करें।

#### **COMPUTERS**

• Draw and colour parts of computer on A3 sheet.

#### **ART and CRAFT**

## For Class I-A:-

- 1. Do practice of drawing and coloring everyday and make any one painting on A 4 Size sheet.
- 2. Watch 'Art Attack' and 'MAD' on TV every day and make one painting and one craft object from it.
- 3. Make a Photo Frame using Ice-cream sticks.

## For ClassI-B:-

- 1. Do practice of drawing and coloring everyday and make any one painting on A 4 Size sheet.
- 2. Watch 'Art Attack' and 'MAD' on TV every day and make one painting and one craft object from it.
- 3. Make a Bird Nest using cotton and ice cream cup.

## For ClassI-C:-

- 1. Do practice of drawing and coloring everyday and make any one painting on A 4 Size sheet.
- 2. Watch 'Art Attack' and 'MAD' on TV every day and make one painting and one craft object from it.

3. Make a Book Mark using old Marriage Card.

## For ClassI-D:-

- 1. Do practice of drawing and coloring everyday and make any one painting on A 4 Size sheet.
- 2. Watch 'Art Attack' and 'MAD' on TV every day and make one painting and one craft object from it.
- 3. Make a bird nest using cotton and ice-cream cup.

## For Class I-E:-

- 1. Do practice of drawing and coloring every day and make any one painting on A 4 Size sheet.
- 2. Watch 'Art Attack' and 'MAD' on TV every day and make one painting and one craft object from it.
- 3. Make a Photo Frame using Ice-cream sticks.

#### Note:

- Date of Oratory holiday assignment will be intimated after the summer vacation.
- Please label all the holiday homework and send them in a labeled (name and class/section) in a paper bag.

# Grade 🔷

1.	Match	the numerals	with	their	number	names
	TATHEFT	THE THURST CHILD	AATPTE	the train	TIMITIES	THETTER


^	
<b>2</b>	∘ ○ ○ {Twelve
<b>8</b>	∘ ○ ○ {Seven
<b>5</b>	• • • • <b>Two</b>
$\left\{ \stackrel{\frown}{3} \right\}$	∘ ○ ○ € Nine
₹ <del>7</del> }	∘ o ○ { Eight }
<b>9</b> }	∘ ○ ○ € Three
<b>12</b>	∘ ○ ○ { Five

## 2. Write the number names for the following.

1	 6	
2	 7	
3	 8	
4	 9	
5	10	

Date :...... Name :.....


3. Colour the biggest umbrella red.



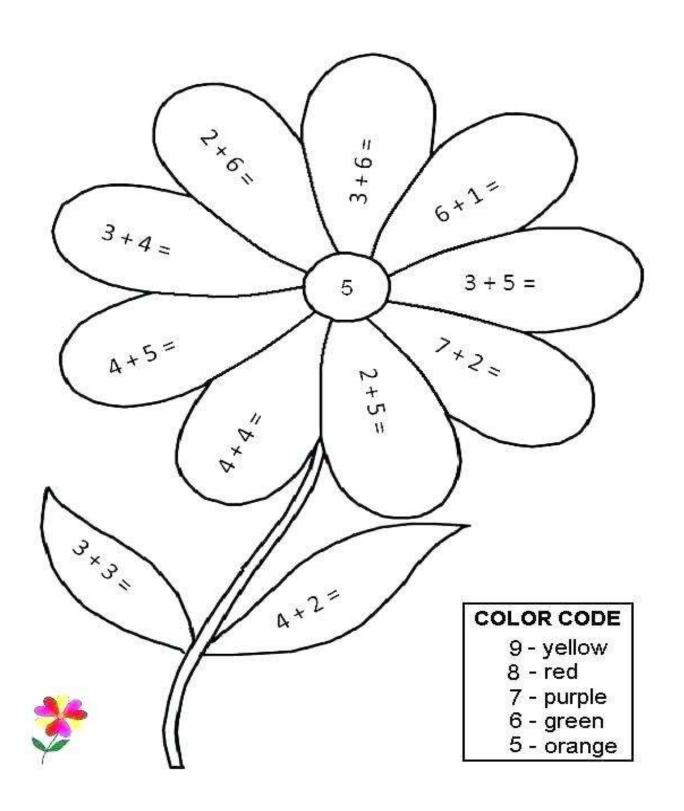
4. Colour the tallest tree green.



5. Colour the thinnest bottle orange.



6. Colour the picture according to the instructions given below.



#### **ENGLISH**

#### **WORKSHEETS**

#### **NAMING PERSON**

Q1 Who am I?
i. I teach students. I am a
ii. I grow crops. I am a
iii. I mend shoes. I am a
iv. I drive a bus. I am a
v. I look after my family. I am a
vi. I look after sick people. I am a
vii. I am in charge of a library. I am a

viii. I am the owner of a house. I am a
ix. I stitch clothes. I am a
x. I cut hair. I am a
xi. I deliver letters. I am a
xii. I fight for the country. I am a
xiii. I look after plants and flowers. I am a
NAMING ANIMALS
NAMING ANIMALS  Q2 Who am I?
Q2 Who am I?
Q2 Who am I?  i. I give wool. I am a

v. I am the ship of the desert. I am a			
vi. I am the most faithful animal. I am a			
NAMING PLACES			
Q3 Who am I?			
i. You buy stamps here			
ii. We worship God here			
iii. Beautiful flowers grow here			
iv. We buy things here			
v. We cook food here			
vi. We see animals here			
vii. We deposit /withdraw money here			
viii. We study books here			

ix. We play with friends here
x. We go to study here
NAMING THINGS
Q4 Who am I?
a. You use me to cut things. I am a
b. You clean your teeth with me. I am a
c. I keep your house safe. I am a
d. Food stays fresh in me. I am a
e. You listen music to me. I am a
f. You cut fruits and vegetables with my help.l am a

g. You read me and get knowledge.I am a
h. You watch movies and serials in me
Q5 Frame one sentence of the following words:-
1.Kind :-
2.Book :-
3.Tree :-

4.Car :-	
5.Draw :-	
6.Help :-	
7.Cow :-	
8.Ball :-	
9.Eat :-	

10. Write :-	
11. Friend :-	-
12. Happy :-	_
13. School :-	_
14. Clean :-	
15. Home :-	_

#### **Reading Comprehension**

Read the short passage and answer the questions.

#### **My Camping Trip**

Riya is going for camping with her family. They will sleep in a tent. They will swim and do fishing in the lake. She can't wait to dance and have dinner with her family near the bonfire.

Tick(√) the correct answer

- Q.1 Where is Riya going?
- a) circus
- b) camping
- c) park
- Q.2 Where will they swim?
- a) pond
- b) lake
- c) river
- Q.3 Where are they going to sleep?
- a) living room
- b) tent

c) hotel	
Q.4 Search 5 words from this paragraph a	nd make sentences.
1	
2	
3	
4	
5	